TECHNICAL INFORMATION SHEET

No. 0509-05 30-Sept-05



Brewer inlet pipe 'Drip Guide' Cino XS PB

This information sheet describes the procedure for installing a drip guide, this prevents any residual liquid from spilling behind and under the drip tray and also leaking beneath the machine.


Kit part number: 100558

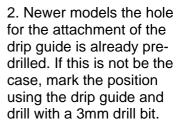
The Kit Contains:
1 x Moulded drip guide
1 x brass spacer
1 x screw 3.5 x 12mm

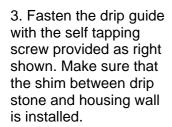


1. Loosen and remove the brewer inlet pipe by undoing the knurled thumbwheel.













4. Reconnect the brewer inlet pipe using the knurled thumbwheel.